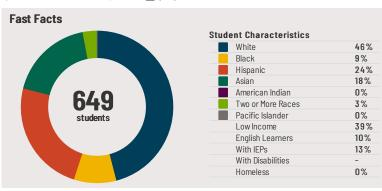
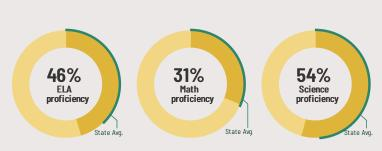
Jay Stream Middle School

283 El Paso Ln Carol Stream, IL 60188 (630) 588-5200



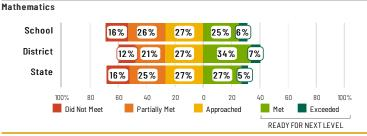
Grades: 6 - 8 Principal: Mr.Chris Pietroski
District: CCSD 93 Superintendent: Dr.David Hill



Academic Success

All Illinois students in grades 3-8 take the IAR assessment each year. High school students take the SAT in English Language Arts and Math.





Student Attendance and Mobility

Attendance Rate Rate at which students are present at school, not

Rate at which students are present at school, not including excused or unexcused absences

Chronic Absenteeism

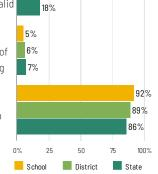
Percentage of students who miss 10% or more of school days per year either with or without a valid excuse

Student Mobility

Percentage of students who transfer in or out of the school during the school year, not including graduates

Teacher Retention

Percentage of full time teachers who return to the same school year to year



10%

9%

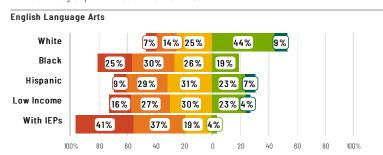
95%

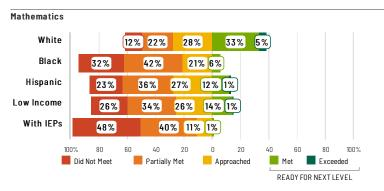
96%

94%

Success by Student Group

This display shows IAR ELA & Math performance levels for each student group. No data is shown for groups with fewer than 10 students.





Jay Stream Middle School

School Highlights

Academic Courses

7th Grade Algebra, 8th Grade Algebra, 8th Grade Biology, 8th Grade Geometry, Bilingual Programs/Courses, Bilingual Support, Coding, Creative Communication & Innovative Arts, French Conversation and Culture, French I, French II, Gifted and Talented Programs, Gifted/Talented Programs, Information Media Literacy, Instructional Program, Italian Conversation and Culture, Italian II, Italian II, Mandarin Chinese

Physical Education, Heath and Wellness

Fitness Club, Health Education Courses, National Breakfast and Lunch Program, Physical Development

Other Programs and Activities

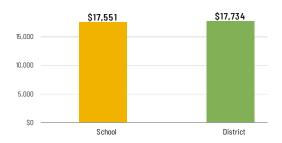
8-9th Grade Transition Workshops, Art Club, Auditorium Tech Crew, Band, Best Buddies, Chess Club, Choir, Drama/Theatre, Expect Respect Club, Family Nights, G.R.E.A.T., Homework Club, Jazz Band, Junior Achievement Career Day, Junior Achievement College Day, Mentoring Program, Orchestra, Parent Associations, Restorative Practices, Science Olympiad, Student Ambassadors, Student

School Awards

Academic Merit, American Legion, Athlete of Year-Boy/Girl, Attendance, Basketball Sportsmanship-Boy/Girl, Cheerleading Sportsmanship, Citizenship, Cross Country Sportsmanship-Boy/Girl, Distinguished Innovator Award, Earth Flag, Fine Arts, Jayhawk of the Month, Life Long Learning Skills Merit, President's Academic Achievement Award, President's Academic Excellence Award, Soccer Sportsmanship-Boy/Girl, Track

School-Level Finance

The Every Student Succeeds Act requires LEAs to report school-level expenditure data, beginning with School Year 18-19 data. LEAs are required to report actual personnel and non-personnel expenditures of both site-specific and district centralized expenditures. Expenditures are shown at the site level and must be disaggregated by source of funds (federal vs. state/local). These data are self-reported and may differ from AFR data.



Career Development Courses and Programs

Athletics

Boy's Basketball, Boy's Cross Country, Boy's Soccer, Boy's Track & Field, Boy's Volleyball Boy's Wrestling, Conditioning and Fitness Classes, Girl's Basketball, Girl's Competitive Cheerleading, Girl's Cross Country, Girl's Soccer, Girl's Track & Field, Girl's Volleyball, Intramural Sports, Unified Sports Basketball, Unified Sports Track

School Personnel Resources

Bilingual Education Teacher, English as a Second Language Teacher, General Administrator or General Supervi, Instructional Coach, Librarian/Media Specialist, Paraprofessional, School Nurse, School Psychologist, School Social Worker, Special Education Teacher, Speech Language Pathology Teacher, Technology Specialist

Facilities

Art Room, Band Room, Enhanced Security Entrance, Fitness Room, General Music Room, Innovation Center, Large Gym, Orchestra room, Small Gym, Smart Panel and additional technologies, Tech Room - CCIA, Tech Room - Coding, Tech Room - IML

Educator Measures

This school has had **2 principal(s)** over the past 6 years. In the last three years, an average of **92% of teachers** return to this school each year.

FOR MORE INFORMATION

Visit <u>IllinoisReportCard.com</u> to see additional details about each item of information for this school. There you will find charts spanning multiple years, detailed explanations, resources, more of the school's programs and activities, and powerful tools that let you dig deeper into data.

Most of this data has been collected by ISBE from school districts through data systems. Some information, such as the School Highlights, is entered directly by principals and can be updated throughout the year.